

19-1	The 15 Relation	ın
	the Open Econor	ny

Now we must be able to distinguish between the domestic demand for goods and the demand for domestic goods.

Some domestic demand falls on foreign goods, and some of the demand for domestic goods comes from foreigners.

The Demand for Domestic Goods



In an open economy, the $\mbox{\bf demand}$ for $\mbox{\bf domestic}$ $\mbox{\bf goods}$ is given by:

 $Y^d = C + I + G - IM/\varepsilon + X$

Until now, we have only looked at C + I + G. But now we have to make two adjustments:

- First, we must subtract imports.
- Second, we must add imports.

Chapter 19: The Goods Market in an Open Economy

Chapter 19: The Goods Market in an Open Economy

The Determinants of C, I, and G

Chapter 19: The Goods Market in an Open Economy

Domestic Demand:

$$C + I + G = C(Y - T) + I(Y,r) + G$$
 $(+)$
 $(+,-)$

The real exchange rate affects the composition of consumption and investment, but not the overall level of these aggregates.

The Determinants of Imports



Chapter 19: The Goods Market in an Open Economy

A higher real exchange rate leads to higher imports, thus:

$$IM = IM(Y, \varepsilon)$$
 $(+,+)$

- An increase in domestic income, Y, leads to an increase in imports.
- An increase in the real exchange rate, ${\cal E}$, leads to an increase in imports, IM.

The Determinants of Exports



Chapter 19: The Goods Market in an Open Economy

Let Y* denote foreign income, thus for exports we write:

$$X = X(Y^*, \varepsilon)$$

- An increase in foreign income, Y*, leads to an increase in exports.
- An increase in the real exchange rate, \mathcal{E} , leads to a decrease in exports.

Equilibrium Output 19-2 and the Trade Balance

Chapter 19: The Goods Market in an Open Economy

The goods market is in equilibrium when domestic output equals the demand - both domestic and foreign - for domestic goods:

 $Y = Y^d$

Collecting the relations we derived for the components of the demand for domestic goods, Yd we get:

$$Y = C(Y - T) + I(Y,r) + G - \varepsilon M(Y,\varepsilon) + X(Y^*,\varepsilon)$$

Increases in Demand, **Domestic or Foreign**



There are two important difference you should note between open and closed economies:

- There is now an effect on the trade balance. The increase in output from Y to Y'leads to a trade deficit. Imports go up, and exports do not change.
- Government spending on output is smaller than it would be in a closed economy.

Increases in Foreign Demand



Chapter 19: The Goods Market in an Open Economy

Chapter 19: The Goods Market in an Open Economy

The direct effect of the increase in foreign output is an increase in U.S. exports by some amount, which we shall denote by ΔX :

- For a given level of output, this increase in exports leads to an increase in the demand for U.S. goods by ΔX
- For a given level of output, net exports go up by ΔX .

Fiscal Policy Revisited

Chapter 19: The Goods Market in an Open Economy

We have derived two basic results so far:

- An increase in domestic demand leads to an increase in domestic output, but leads also to a deterioration of the trade balance.
- An increase in foreign demand leads to an increase in domestic output and an improvement in the trade balance.

Fiscal Policy Revisited



The so-called **G-7** – the seven major countries of the world – meet regularly to discuss their economic situation; the communiqué at the end of the meeting rarely fails to mention **coordination**. The fact is that there is very limited macro-coordination among countries. Here's why:

- Some countries might have to do more than others and may not want to do so.
- Countries have a strong incentive to promise to coordinate, and then not deliver on that promise.

Chapter 19: The Goods Market in an Open Economy

Depreciation, the Trade Balance, and Output



Recall that the real exchange rate is given by :

$$\mathcal{E} \equiv \frac{EP}{D^*}$$

In words:

The real exchange rate, $\mathcal E$, is equal to the nominal exchange rate, $\mathcal E$, times the domestic price level, $\mathcal P$, divided by the foreign price level, $\mathcal P^*$

Chapter 19: The Goods Market in an Open Economy

Depreciation and the Trade Balance: The Marshall-Lerner Condition

 $NX = X(Y^*, \varepsilon) - IM(Y, \varepsilon)/\varepsilon$

As the real exchange rate $\mathcal E$ enters the right side of the equation in three places, this makes it clear that the real depreciation affects the trade balance through three separate channels:

■ Exports, X, increase.

Chapter 19: The Goods Market in an Open Economy

Chapter 19: The Goods Market in an Open Economy

- Imports, IM, decrease
- The relative price of foreign goods in terms of domestic goods, 1/E, increases.

13 of 32

Depreciation and the Trade Balance: The Marshall-Lerner Condition



The *Marshall-Lerner condition* is the condition under which a real depreciation (an increase in ε) leads to an increase in net exports.

The French Socialist Expansion: 1981-1983

Table 1 Macroeconomic Aggregates, France: 1980-1983

Table 1 summarizes the macroeconomic results of the policy of the Socialist party in the early 1980s geared at improving the economy.

The Effects of a Depreciation



Let's summarize: The depreciation leads to a shift in demand, both foreign and domestic, toward domestic goods. This shift in demand leads, in turn, to both an increase in domestic output and an improvement in the trade balance.

Combining Exchange-Rate and Fiscal Policies

If the government wants to eliminate the trade deficit without changing output, it must do two things:

- It must achieve a depreciation sufficient to eliminate the trade deficit at the initial level of output.
- The government must reduce government spending.

Table 19-1	Exchange-Rate and Fiscal Policy Combinations		
Initial Conditions	Trade Surplus	Trade Deficit	
Low output	ε?G↑	ε↓G?	
High output	s†G?	s?G↓	

Looking at Dynamics: The J-Curve

Chapter 19: The Goods Market in an Open Economy

Chapter 19: The Goods Market in an Open Economy

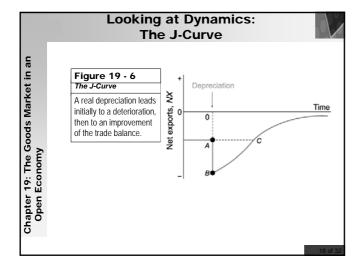
A depreciation may lead to an initial deterioration of the trade balance; ε increases, but neither X nor M adjusts very much initially.

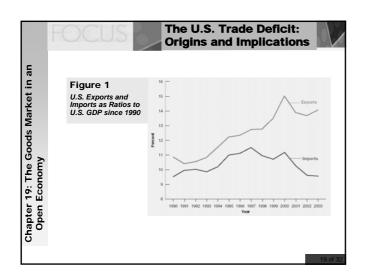
$$\uparrow \varepsilon \to (\overline{X} - \varepsilon \overline{IM}) \downarrow$$

Eventually, exports and imports respond, and depreciation leads to an improvement of the trade balance.

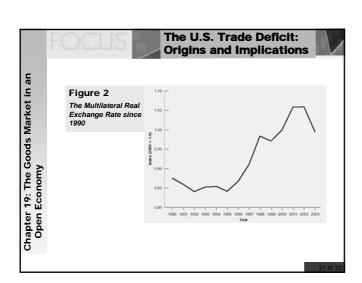
$$(X^{\uparrow}, IM^{\downarrow}, \varepsilon^{\uparrow}) \rightarrow (X - \varepsilon IM)^{\uparrow}$$

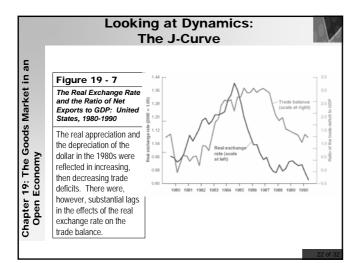
of 32



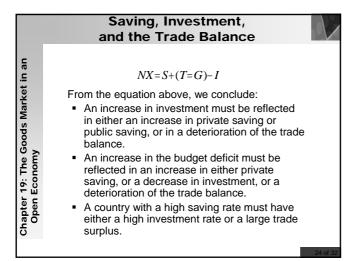


FOCU		The U.S. Origins a		Deficit: ications		
Table 1 United St Japan Europear World (ex		Average Annual Growth Rates in the United States, Japan, the European Union, and the World, 1991-2003 (percent per Year)				
<u> </u>		1991-1995	1996-2000	2001-2003		
United St	ates	2.5	4.1	2.9		
Japan Japan		1.5	1.5	0.9		
Europear	Union	2.1	2.6	1.9		
World (ex	cluding U.S.)	3.2	2.8	1.5		
Open Ecor						





The alternative way of looking at equilibrium from the condition that investment equals saving has an important meaning: $Y = C + I + G - IM/\varepsilon + X$ S = Y - C - T $S = I + G - T - IM/\varepsilon + X$ $NX = X - IM/\varepsilon$ NX = S + (T = G) - I



Key Terms			
r 19: The Goods Market in an n Economy	demand for domestic goods domestic demand for goods coordination, G-7 Marshall-Lerner condition J-curve		
Chapter Open			
	28	5 of 32	